

## **Scope Connect Software**

# N2861A Communications Module N2865A USB Host Module

**Data Sheet** 

#### **Scope Connect software**

- Easily manage and transfer data using the 3000 Series' built-in USB device or the optional GPIB and RS-232 ports
- Control your oscilloscopes from your PC with a GUI that simulates the front panel
- Choose between Waveform view, Measurement view, or Data view
- Organize acquisition data from the scope in tabular format and export to Microsoft<sup>®</sup> Excel
- Access all 18 individual channel measurements from your PC

#### **N2861A communications module**

- Provides RS-232 and GPIB connectivity
- Outputs results of pass/fail (limit) testing
- Provides remote control using the 3000 Series' SCPI command set<sup>1, 2</sup>.

#### N2865A USB host module

- Available standard with DSO3000 Series Oscilloscope
- Save setup, waveform and display data to USB memory stick
- · Supports many popular USB printers



- SCPI programmability is not available using the 3000 Series built-in USB port.
- This command set is not "drop in" compatible with other Agilent oscilloscopes. Some command translation and conversion will be required.



## An affordable way to transfer data and control your scope from a PC

Scope Connect software and the N2861A communications module provide a free way to transfer data from your 3000 Series economy oscilloscope and control it remotely with an external PC. Ideal for use in a lab environment, this software gives you the ability to simultaneously control multiple 3000 Series oscilloscopes from a single PC.

The software's easy-to-use graphical user interface (GUI) lets you fully control the scope from your PC with simple mouse clicks. This software provides the easiest way to export data, measurements, pass/fail information, and screen shots for analysis or printing.

The N2861A communications module fits easily onto the back panel of your 3000 Series oscilloscope.

3000 Series oscilloscope users who wish to use the 3000 Series' native SCPI programming command set must use the N2861A's RS-232 or GPIB ports.

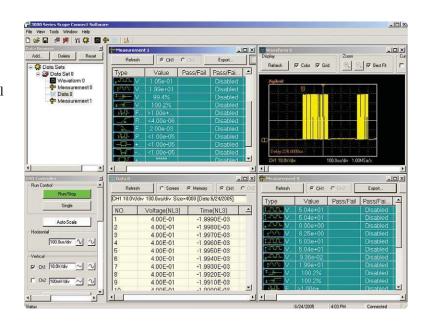


Figure 1. 3000 Series Scope Connect software in quad-panel display showing Waveform, Measurement and Data views simultaneously.

### **DS03000 Series Connectivity**

	Scope Connect with	N2861A	N2865A
	USB device port		
Standard with DS03000	X		X
USB host			X
USB device	Χ		
GPIB		Χ	
RS-232		Χ	
SCPI programming		Χ	
PC Control	Χ	Χ	
Export to spreadsheet	Χ	Χ	
Save to memory stick			X
Print directly from scope			Χ
External module		Χ	Χ

## See just how easy it is to use Scope Connect software

#### **Data Browser window**

The Data Browser window lets you select any number of waveform, measurement, or data views. You can save the views collectively in a data sheet file to be stored offline, or move them to another PC running Scope Connect software for further analysis or printing.

#### **DSO Controller window**

The DSO Controller Window gives you access to the basic acquisition system of the scope. You can access horizontal and vertical settings as well as run control (auto-scale, run, single) from this window.

#### Virtual Panel

The Virtual Panel, which you can launch from the DSO Controller window, is formatted to look exactly like the front panel of a 3000 Series scope. The Virtual Panel provides a familiar and intuitive way to drive the scope from a remote PC. You can access the full functionality of your 3000 Series oscilloscope from this view. You can customize the display refresh rates – from 500 ms to 10 s – to meet your needs. You can easily save screenshots to your PC, or send them directly to a printer for either color or black-and-white printouts.

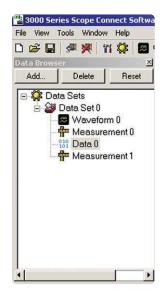


Figure 2. Data Browser window

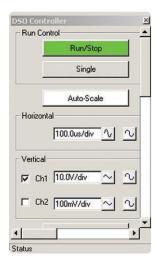


Figure 3. DSO Controller window

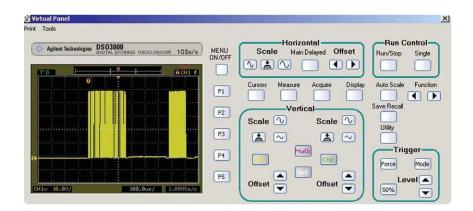


Figure 4. Virtual Panel

## See just how easy it is to use Scope Connect software (continued)

#### The Data view

The Data view pulls acquisition data from the scope and organizes it in tabular format. You can download data from either channel 1 or channel 2 for export into popular programs like Microsoft Excel. Data is saved in .xls format. You can choose whether you want to download just the data shown onscreen or data from the entire memory.

#### The Measure view

The Measure view gives you access to all 18 individual channel measurements. Each click of the Refresh button updates the window with the current measurements on the oscilloscope. You can export measurements in .xls format for further analysis or archiving.

#### The Waveform view

The Waveform view also updates quickly and easily with a click of the Refresh button. This window recreates the waveform for easy offline analysis. The window includes cursors on both axes so you can easily make measurements.

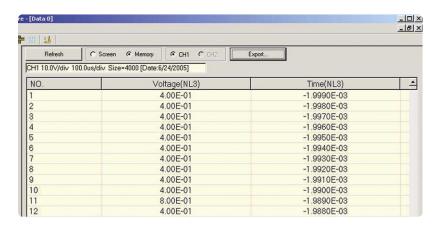


Figure 5. Data view

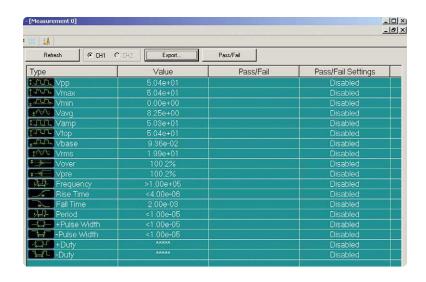


Figure 6. Measure view

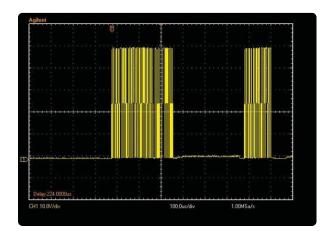


Figure 7. Waveform view

## See just how easy it is to use Scope Connect software (continued)

#### Compatibility

The Scope Connect software and N2861A communications module are compatible with the following Agilent oscilloscopes. Customers who have purchased their oscilloscope prior to September 1, 2006 must install the latest oscilloscope software (available from agilent.com) to enable Scope Connect.

3000 Series oscilloscope Software revisi	
DS03062A	04.02.02 or higher
DS03102A	04.02.02 or higher
DS03152A	04.02.02 or higher
DS03202A	04.02.02 or higher

**N2865A Printers Tested** 

HP Deskjet 9868

HP Business Inkjet 1000

**HP Photosmart 7458** 

HP LaserJet 1160

HP LaserJet 3015

HP LaserJet 3020

HP LaserJet 5550

HP LaserJet 1320

HP All In One 5510A

HP DeskJet 935A

HP Photosmart 7760 HP All In One 7410

HP DeskJet 970CXI

HP DeskJet 895CXI

HP DeskJet 925C

HP DeskJet 1200C

The Scope Connect software is compatible with PCs running the following operating systems:

#### **Operating System**

Windows 2000	
Windows XP	

Note: The DS03000 series command set is not a "drop in" replacement for other Agilent oscilloscopes. Some command translation and conversion will be required.

#### **Related Literature**

Publication Title	Publication Type	Publication Number
3000 Series Oscilloscopes	Data Sheet	5989-2235EN

Microsoft® and Windows® are U.S. registered trademarks of Microsoft Corporation.

# Agilent Email Updates

www.agilent.com/find/emailupdates
Get the latest information on the products
and applications you select.



#### www.agilent.com/find/quick

Quickly choose and use your test equipment solutions with confidence.



#### www.agilent.com/find/open

Agilent Open simplifies the process of connecting and programming test systems to help engineers design, validate and manufacture electronic products. Agilent offers open connectivity for a broad range of system-ready instruments, open industry software, PC-standard I/O and global support, which are combined to more easily integrate test system development.

Microsoft<sup>®</sup> and Windows<sup>®</sup> are U.S. registered trademarks of Microsoft Corporation.

 $\text{Pentium}^{\circledR}$  is a U.S. registered trademark of Intel Corporation.

## Remove all doubt

Our repair and calibration services will get your equipment back to you, performing like new, when promised. You will get full value out of your Agilent equipment throughout its lifetime. Your equipment will be serviced by Agilent-trained technicians using the latest factory calibration procedures, automated repair diagnostics and genuine parts. You will always have the utmost confidence in your measurements.

Agilent offers a wide range of additional expert test and measurement services for your equipment, including initial start-up assistance onsite education and training, as well as design, system integration, and project management.

For more information on repair and calibration services, go to

www.agilent.com/find/removealldoubt

## www.agilent.com

For more information on Agilent Technologies' products, applications or services, please contact your local Agilent office. The complete list is available at:

www.agilent.com/find/contactus

Phone or Fax

**United States:** 

(tel) 800 829 4444 (fax) 800 829 4433

Canada:

(tel) 877 894 4414 (fax) 800 746 4866

China:

(tel) 800 810 0189 (fax) 800 820 2816

**Europe:** 

(tel) 31 20 547 2111

Japan:

(tel) (81) 426 56 7832 (fax) (81) 426 56 7840

Korea:

(tel) (080) 769 0800 (fax) (080) 769 0900

Latin America:

(tel) (305) 269 7500

Taiwan:

(tel) 0800 047 866 (fax) 0800 286 331

**Other Asia Pacific Countries:** 

(tel) (65) 6375 8100 (fax) (65) 6755 0042 Email: tm\_ap@agilent.com Revised: 09/14/06

Product specifications and descriptions in this document subject to change without notice.

© Agilent Technologies, Inc. 2007 Printed in USA, March 30, 2007 5989-3400EN

